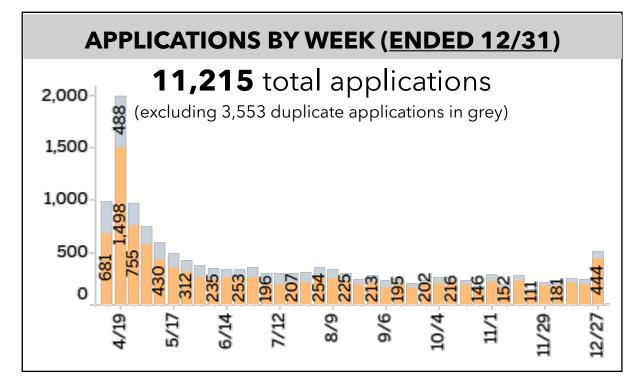


## **DHHS PULSE REPORT**

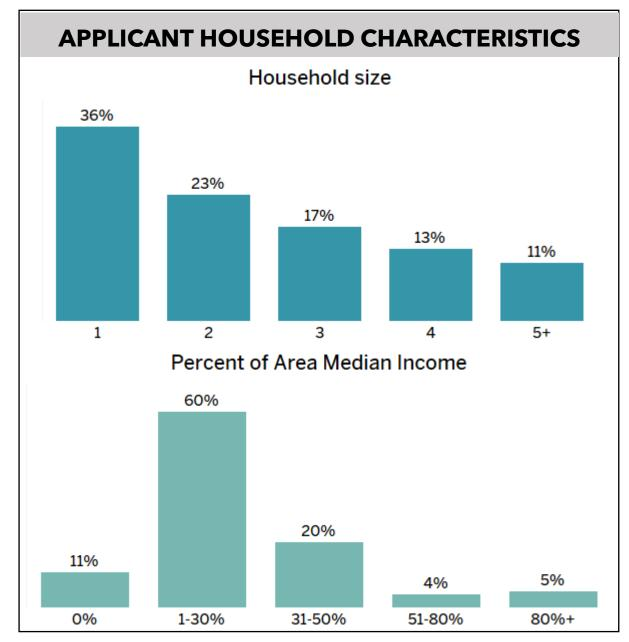
COVID-19 IMPACT AND RECOVERY January 12, 2021

## **RESPONSE:** EMERGENCY ASSISTANCE & DEMAND



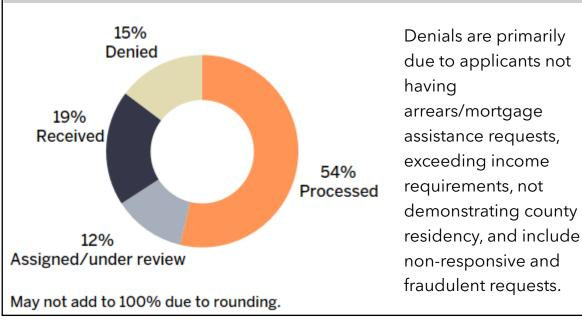
#### **APPLICANT CHARACTERISTICS**

- 48% matched with landlord application
- **53%** unemployed past 90 days
- 30% needed to care for self/others
- 24% self-reported receiving an eviction notice
- Median household income: \$20,962



#### **APPLICATION PROCESSING**

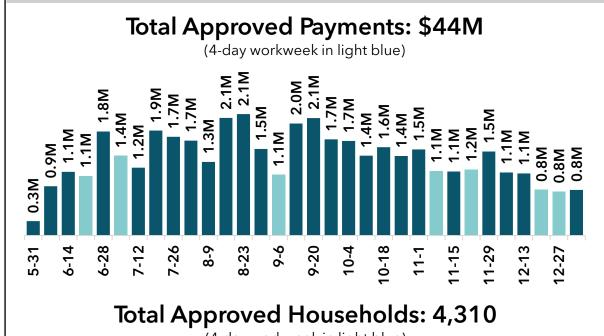


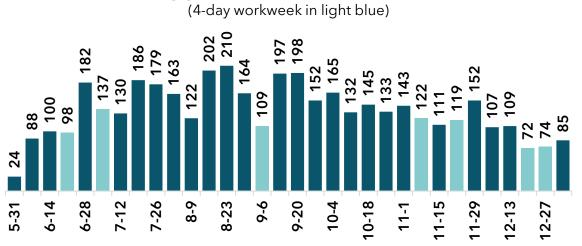


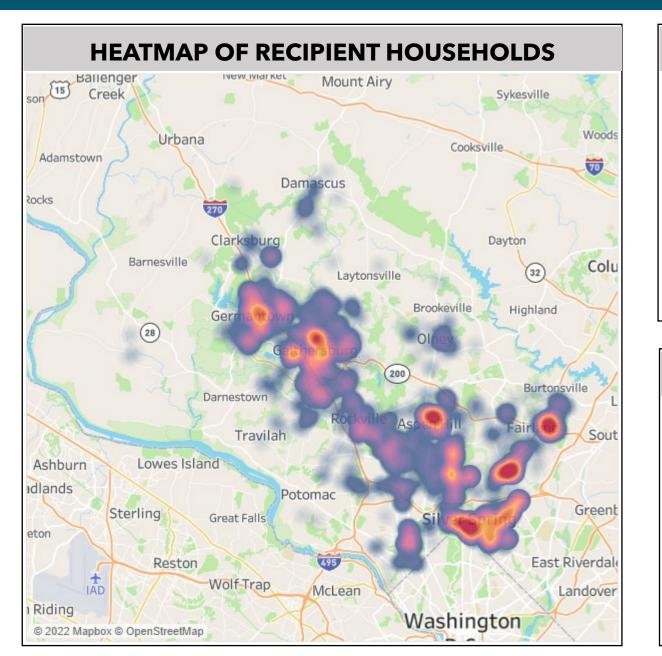
#### **ALL-TIME TOTALS**

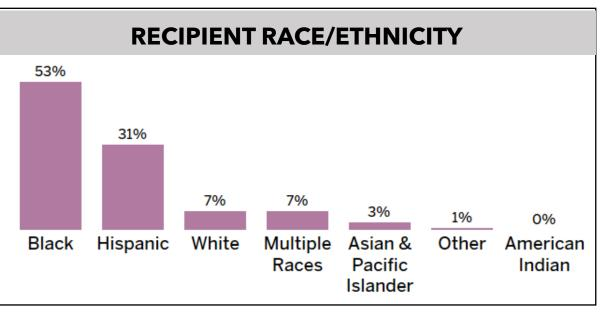
The current round of funding adds to two previous rounds of COVID-19 assistance. In total, the Emergency Rental Assistance Program has approved:

- \$61.9M in payments
- 8,806 households



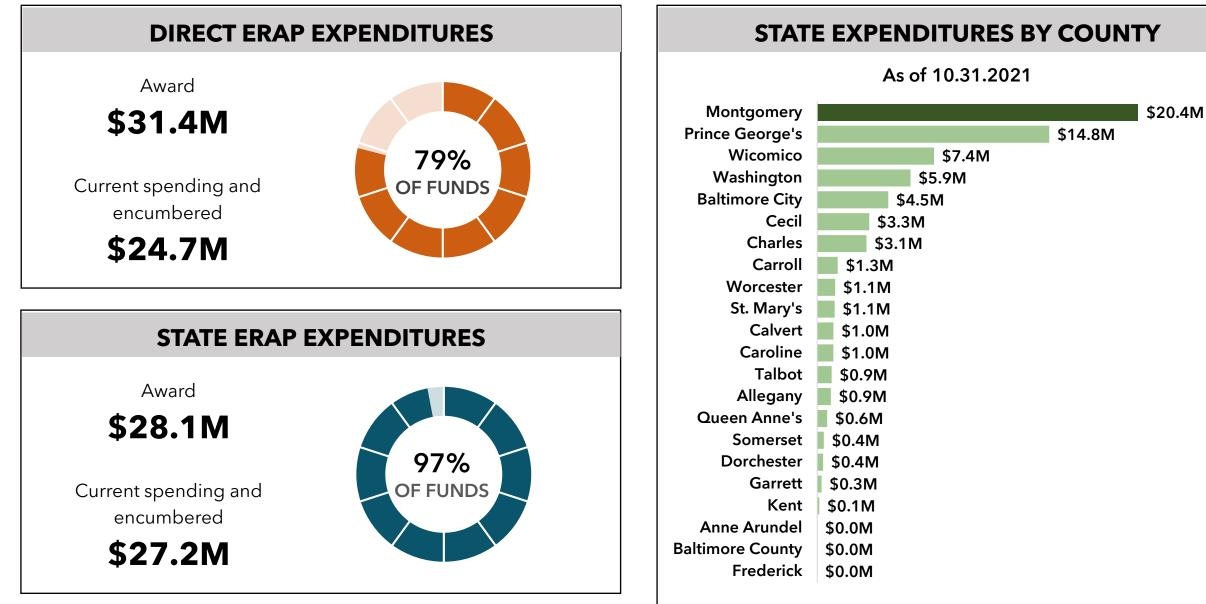






#### **ADDITIONAL RECIPIENT CHARACTERISITICS**

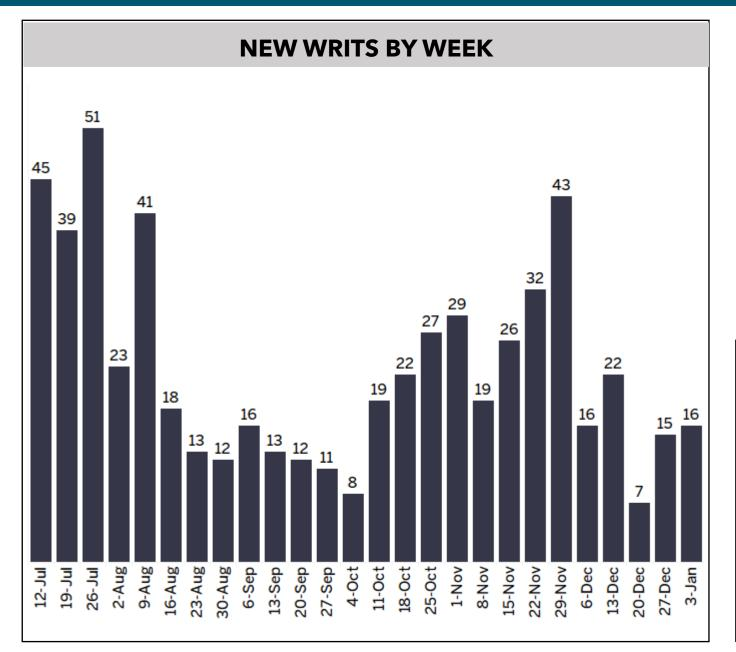
- Average client payment: \$10.2K
- 64% of payments arrears; 36% prospective
- 47% of awarded households are in highneed areas as defined by the Homeless
  Prevention Index



Note: Spending and percentages may shift as payments are reconciled.

Source: Maryland Department of Housing and Community Development, <u>https://bit.ly/3DQSVZV</u>

## **EVICTION TRACKER**

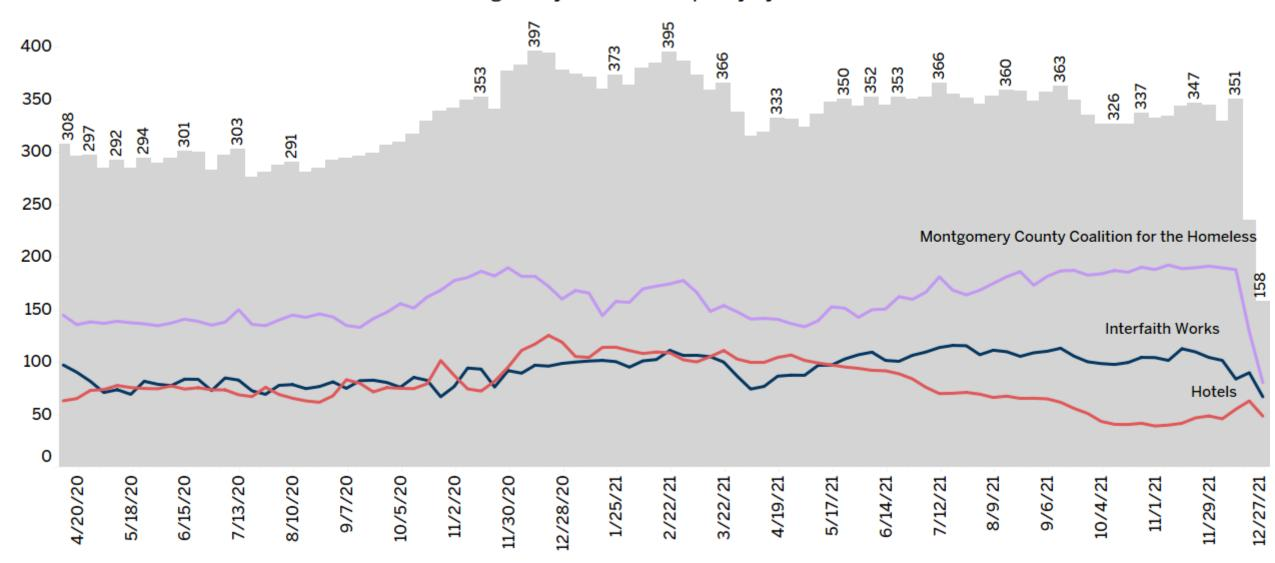


- **875** residents scheduled for eviction after July 19
- 46% of households with writ have applied for emergency rental assistance
- Context: **fewer than 8%** of writs typically result in eviction

NOTE: Records on writs for eviction can include commercial tenants as well as multiple notices for a single household. The stats above attempt to capture <u>unique residential households only</u>, but it is not always possible to make such distinctions.

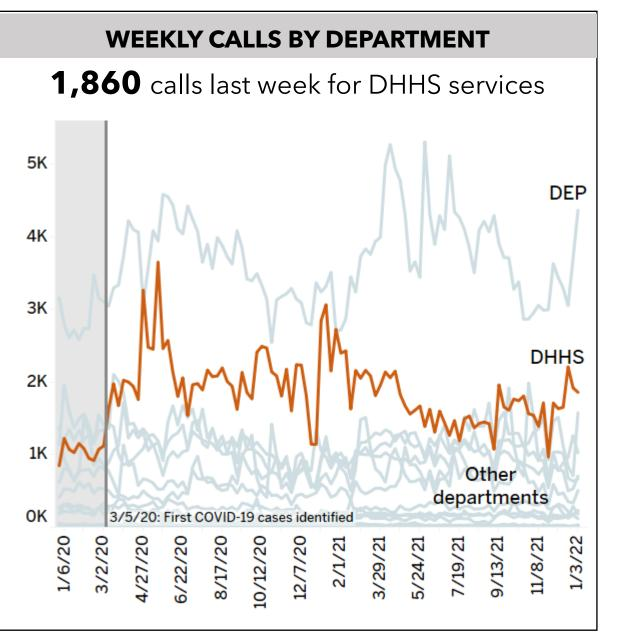
## **SHELTER OCCUPANCY**

Average Daily Shelter Occupancy by Week



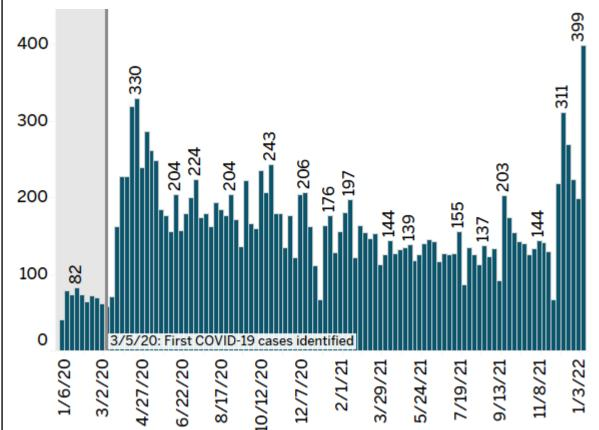
Data are updated weekly with a one-week delay. NOTE: Total occupancy does not include hotels providing shelter to those who are in quarantine or isolation.

### MC311 WEEKLY CALL VOLUME: DHHS



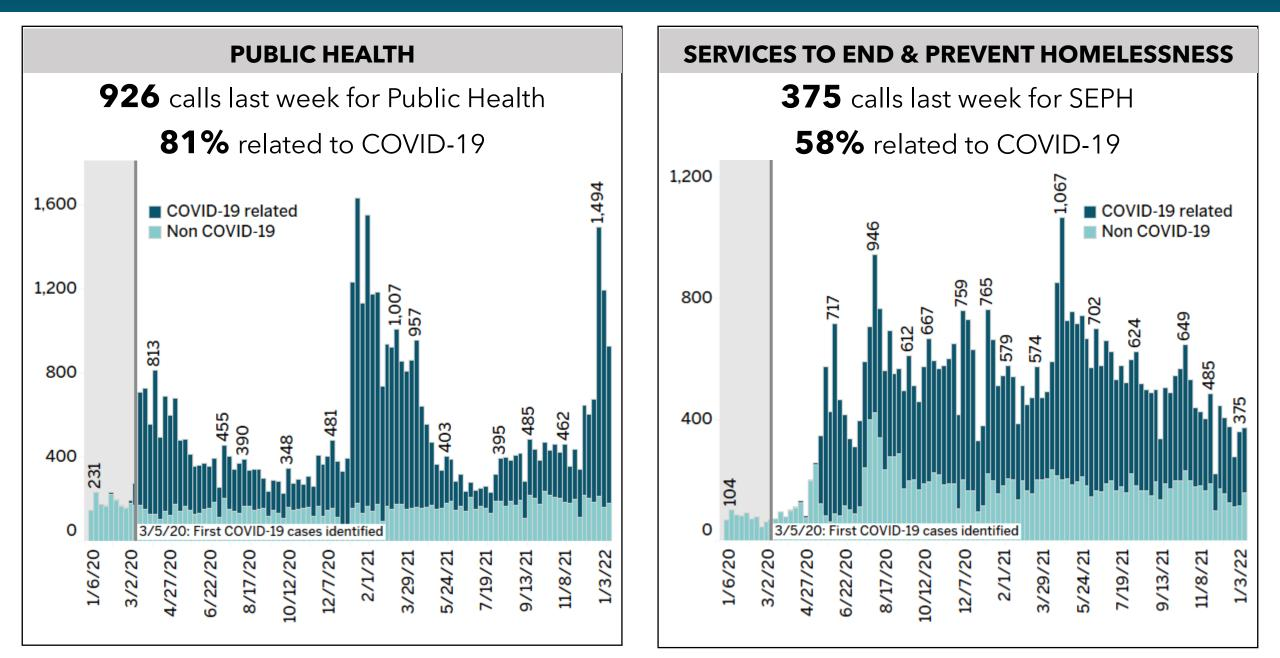
#### WEEKLY CALLS FOR PUBLIC ASSISTANCE

### **399** calls last week for public assistance\*

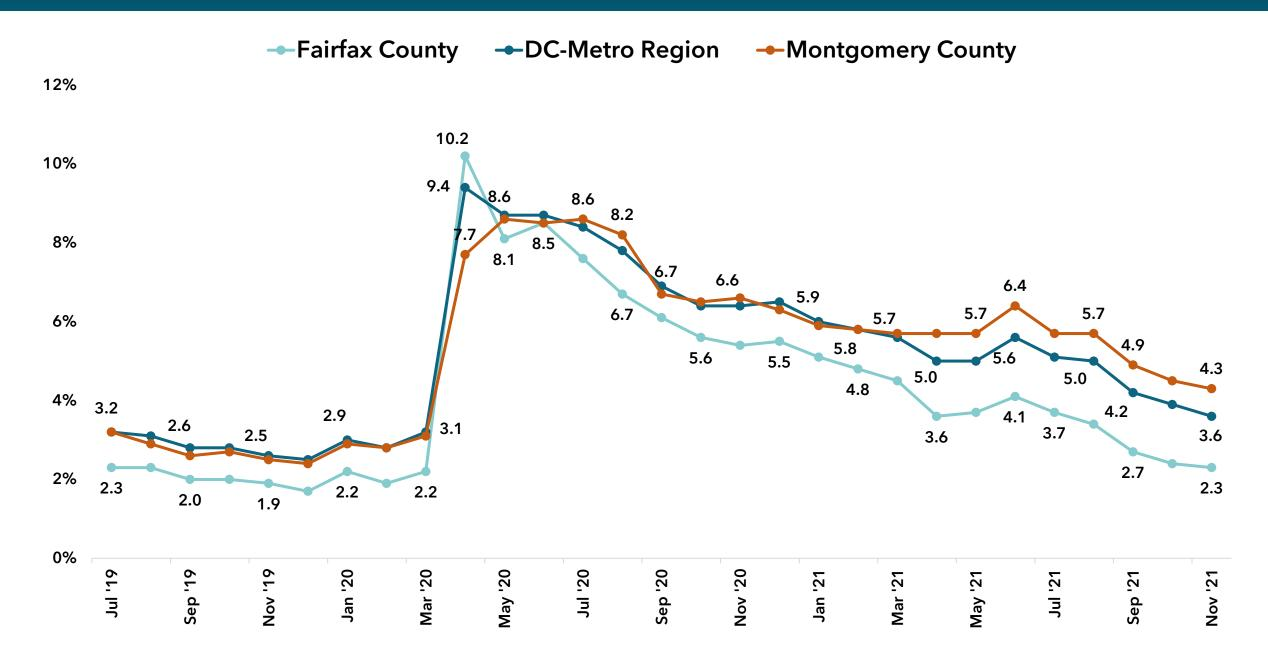


\* Due to changes in the referral system, this metric has changed from counting the number of calls asking how to apply for public assistance to the number of calls asking about other aspects of public assistance. Those who want to apply for public assistance are now referred to MD Think and are not necessarily captured in the count displayed above.

## MC311 WEEKLY CALL VOLUME: DHHS



### **UNEMPLOYMENT RATES IN THE REGION**

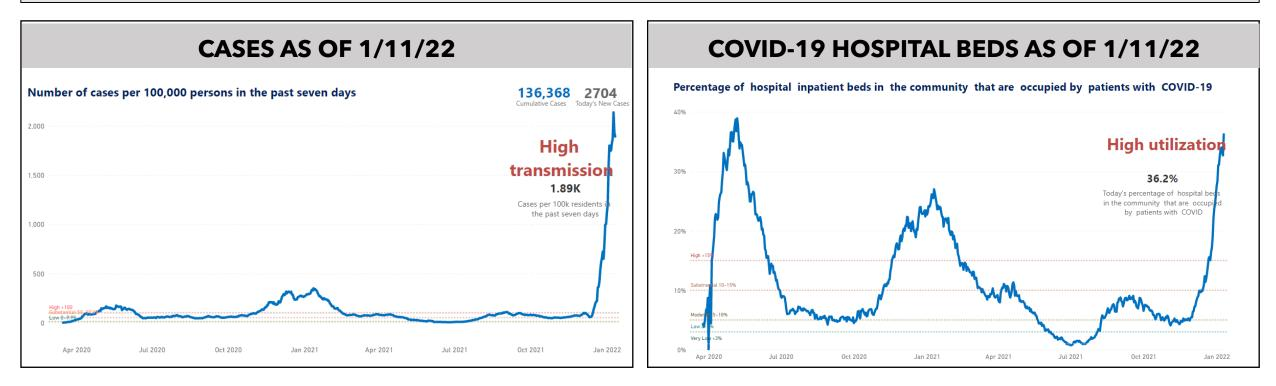


# COVID-19 CASES, VACCINATIONS, & TESTING



## **COVID-19 CASES & HOSPITALIZATIONS**

As of 1/11/22, the database that provides Montgomery County DHHS with detailed case data (including age, race/ethnicity, and vaccination status) is still not accessible due to the security incident at MDH. We will resume reporting on cases and hospitalizations in such detail as soon as possible.



For real-time updates, visit the COVID-19 Surveillance Dashboard: https://www.montgomerycountymd.gov/covid19/data/

## **COVID-19 VACCINATIONS: TOTALS FROM CDC**

#### TOTAL VACCINATIONS (AS OF 1/11/22)

- ≥95%\* of total population received at least ONE DOSE [N=1,037,547]
- **84%** of <u>total</u> population received at least TWO DOSES (fully vaccinated) [N=883,123]
- 44% of <u>fully vaccinated</u> population received a BOOSTER/ADDITIONAL DOSE [N=384,526]

\* The CDC caps percentages at 95% to account for margins of error in data entry and population estimates.

NOTE: The CDC vaccination count includes Montgomery County residents who received their shots in Maryland or outside the state. It also includes vaccinations administered in federal entities within Montgomery County.

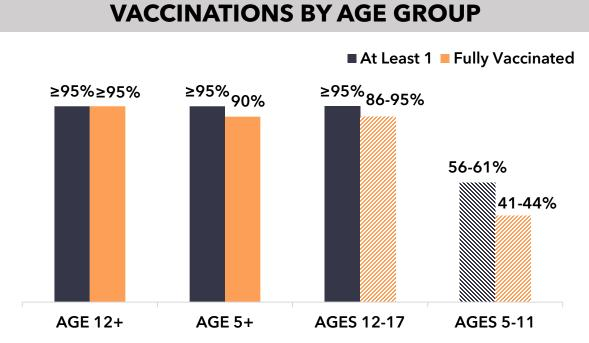
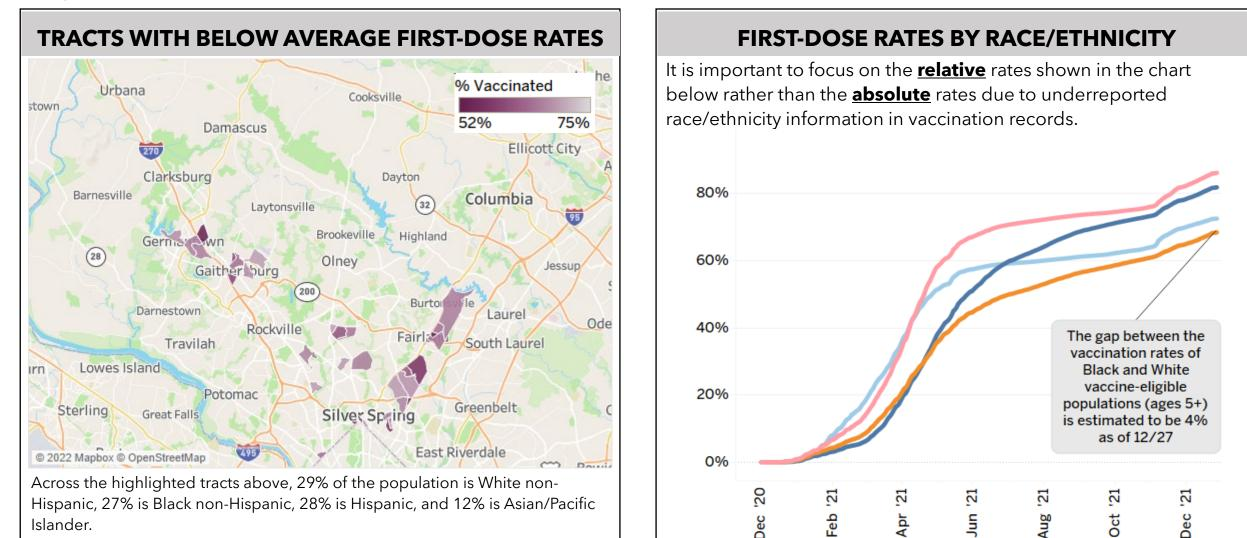


Chart reflects percent of total age group population that received doses. Percentage estimates are reflected as ranges for ages 12-17 and ages 5-11 due to higher margins of error.

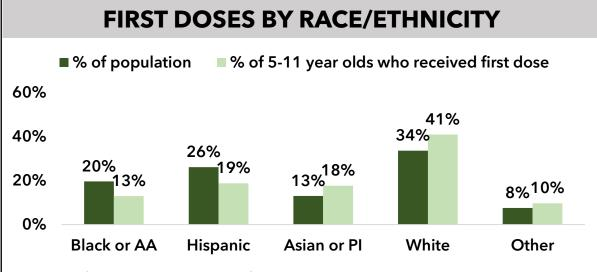
- **49%** of the <u>fully vaccinated 18+ population</u> received a BOOSTER/ADDITONAL DOSE [N=372,377]
- **69%** of the <u>fully vaccinated 65+ population</u> received a BOOSTER/ADDITIONAL DOSE [N=115,667]

## **COVID-19 VACCINATIONS: ADDITIONAL ANALYSES**

DHHS temporarily does not have complete access to Immunet, the database that allows for analyses by week, vaccination type, and provider, as well as gaps in vaccination rates by location and race/ethnicity. The data below are up to date as of **12/27/2021**.

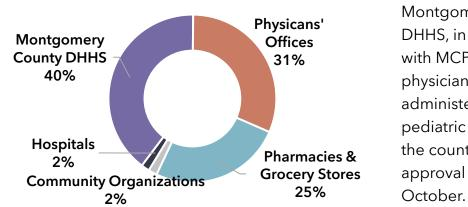


## **COVID-19 VACCINATIONS: PEDIATRIC VACCINATIONS**



Nearly 1% of vaccinated children identify as Native American; they are included in the "Other" category. Approximately 6% of pediatric records do not contain race/ethnicity information.

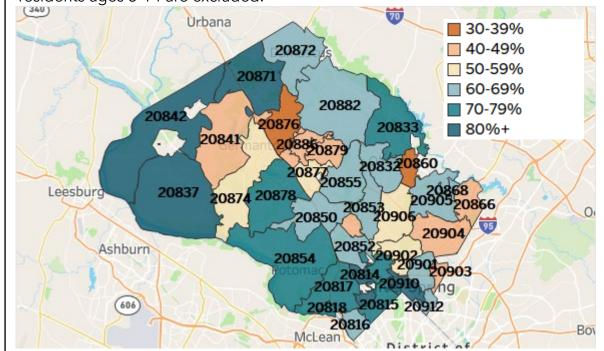
#### **PEDIATRIC VACCINE PROVIDERS**



Montgomery County DHHS, in partnership with MCPS, and physicians' offices have administered most pediatric vaccinations in the county since FDA approval in late October. Note: Data on this slide are up to date as of **12/27/2021** due to limited data availability noted in prior slide.

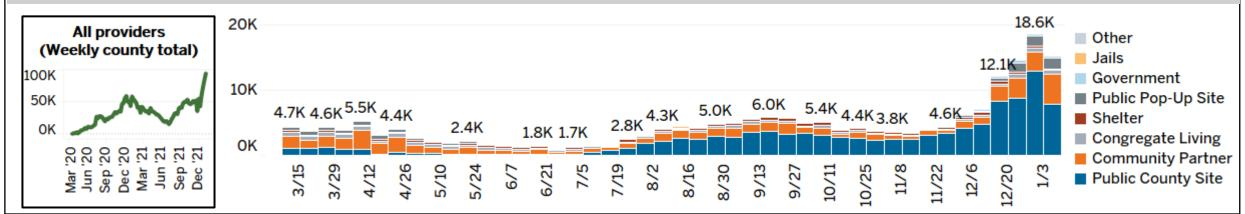
#### **VACCINATION RATES BY ZIP CODE**

Vaccination rates among residents ages 5-14 are used as a proxy for pediatric vaccination rates in the map below due to the availability of population estimates only for certain age categories. Zip codes with fewer than 100 residents ages 5-14 are excluded.

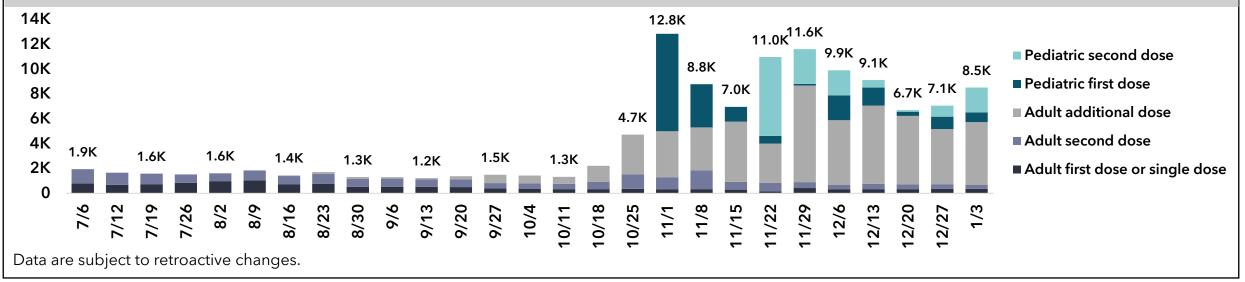


## **COUNTY GOVT COORDINATED TESTING & VACCINATIONS**





DHHS-ADMINISTERED VACCINATIONS: 8,514 DOSES ADMINISTERED LAST WEEK



## **DATA SOURCES**

This report aggregates data from several sources, some of which are publicly available. Nearly all data are subject to retroactive changes.

- Rental assistance data is generated by DHHS each Sunday prior to the publication of this report.
- Data on evictions are provided by the Montgomery County Sheriff's Office each Monday for the week prior.
- Data on shelter occupancy are collected by DHHS weekly.
- MC311 data are downloaded weekly from <u>DataMontgomery</u>.
- Unemployment data are downloaded monthly from <u>FRED</u>.
- Case data are provided by Maryland Department of Health. Real-time data can be found on the Montgomery County <u>COVID-19 Surveillance Dashboard</u>.
- Vaccine data are downloaded from the <u>CDC website</u> each Tuesday. Additional vaccine data are provided by Maryland Department of Health.
- Data on county government coordinated testing and vaccinations are collected by DHHS daily.